Info Edge (India) Limited

India's internet classifieds company

Feb, 2024

$in fo {\color{red} edge}$

Index

About Info Edge	4	
Financials	6	
Governance at Info Edge	15	
- Naukri	21	
- 99 Acres	31	
- Shiksha	43	
- Jeevansathi	49	
Investments	54	
Data Security at IEIL	58	
People Development	59	
Contribution to Environment	60	
Corporate Social Responsibility	61	
Team	63	
Brokerages that cover us		

Disclaimer

By attending the meeting/telephonic call where this presentation is made, you agree to be bound by the trailing restrictions regarding the information disclosed in this presentation. This presentation has been prepared by Info Edge (India) Limited (the "Company") solely for information purposes without any regard to any specific objectives, financial situations or information needs of any particular person and does not constitute a recommendation regarding the securities of the Company.

This presentation, its contents and any oral information provided in connection with this presentation are strictly confidential and should not be copied, published or reproduced in any form or distributed, disseminated or disclosed, in whole or part, by recipients directly or indirectly to any other person. Failure to comply with this restriction may constitute a violation of applicable securities laws.

This presentation contains certain statements that are or may be forward-looking statements. These statements include descriptions regarding the intent, belief or current expectations of the Company or its directors and officers with respect to the results of operations and financial condition of the Company. These statements can be recognized by the use of words such as "expects," "plans," "will," "estimates," "projects," or other words of similar meaning. Such forward-looking statements are not guarantees of future performance and involve risks and uncertainties, and actual results may differ from those in such forward-looking statements as a result of various factors and assumptions which the Company believes to be reasonable in light of its operating experience in recent years. The risks and uncertainties relating to these statements include, but not limited to, risks and uncertainties, regarding fluctuations in earnings, our ability to manage growth and competition, among others. The Company does not undertake any obligation to revise or update any forward-looking statement that may be made from time to time by or on behalf of the Company. Any investment in securities issued by the Company will also involve certain risks. There may be additional material risks that are currently not considered to be material or of which the Company, its promoters, any placement agent, their respective advisers or representatives are unaware. Against the background of these risks, uncertainties and other factors, viewers of this presentation are cautioned not to place undue reliance on these forward-looking statements. The Company, its promoters, any placement agent, their respective advisers or representatives are unaware. Against the background of these risks, uncertainties and other factors, viewers of this presentation are cautioned not to place undue reliance on these forward-looking statements or developments. Accordingly, any reliance you place on such forward-looking statements will be at your sole risk.

The information contained in this presentation has not been independently verified. The information in this presentation is in summary form and does not purport to be complete. No representation, warranty, guarantee or undertaking, express or implied, is or will be made as to, and no reliance should be placed on, the accuracy, completeness, correctness or fairness of the information, estimates, projections and opinions contained in this presentation. Potential investors must make their own assessment of the relevance, accuracy and adequacy of the information contained in this presentation and must make such independent investigation as they may consider necessary or appropriate for such purpose. Such information and opinions are in all events not current after the date of this presentation. Further, past performance of the Company is not necessarily indicative of its future results. Any opinions expressed in this presentation or the contents of this presentation are subject to change without notice. This presentation should not be construed as legal, tax, investment or other advice. Neither the Company or its promoters, nor any placement agent or their respective advisers or representatives shall have any responsibility or liability whatsoever (for negligence or otherwise) for any loss howsoever arising from this presentation or its contents or otherwise arising in connection therewith. The information set out herein may be subject to updating, completion, revision, verification and amendment and such information may change materially. Neither the Company, its promoters, any placement agent, nor any of their respective advisers or representatives is under any obligation to update or keep current the information contained herein.

This presentation does not constitute or form part of and should not be construed as, directly or indirectly, any advertisement, offer or invitation or inducement to sell or issue, or any solicitation of any offer to purchase or subscribe for, any securities of the Company by any person whether by way of private placement or to the public, in any jurisdiction, including in India, the United States, Australia, Canada or Japan, nor shall it or any part of it or the fact of its distribution form the basis of, or be relied on in connection with, any investment decision or any contract or commitment therefor. Investing in securities involves certain risks and potential investors should note that the value of the securities may go down or up. Accordingly, potential investors should obtain and must conduct their own investigation and analysis of the relevant information carefully before investing.

Securities of the Company may not be offered or sold in the United States, except pursuant to an applicable exemption from, or in a transaction not subject to, the registration requirements under the United States Securities Act of 1933, as amended (the "Securities Act"). By reviewing this presentation, you are deemed to have represented and agreed that you and any person you represent are not a U.S. person (as defined in Regulation S under the Securities Act) and are outside of the United States and not acting for the account or benefit of a U.S. person.

This presentation is not a prospectus, a statement in lieu of a prospectus, an offering circular, an advertisement or an offer document under the Companies Act, 2013, the Securities and Exchange Board of India (Issue of Capital and Disclosure Requirements) Regulations, 2018, each as amended, or any other applicable law in India.

This presentation contains the Company's audited financial information as at and for the period ending Dec 31, 2023 and as at and for the quarter ended Dec 31, 2023. Investors should be aware that such financial information may be subject to certain adjustments during the course of audit/review and the audited/reviewed financial statements of the Company, when announced, may differ from those contained in this presentation.

In this presentation:

- All figures mentioned are for the Company as a standalone entity and are as of Dec 31, 2023 or for the guarter ended Dec 31, 2023, unless indicated otherwise.
- Q3 FY24 or Q3 FY 23-24 means the period commencing on Oct 01, 2023 and ending on Dec 31, 2023.
- FY24 or FY 23-24 or FY 2024 means the Financial Year starting April 1, 2023 and ending March 31, 2024.
- 1 Crore = 10 Million = 100 Lakh.

Info Edge Businesses

Core Operating Businesses.







døselect







Acquisitions and Strategic **Investments**







Financial Investments







Financial Investments in Technology-based Startups

Investments in Listed Entities.



Online restaurant search engine and food delivery site.

Shareholding:13.77%



Online insurance policies marketplace. Shareholding: 12.75%

Balance sheet investments in Unlisted Entities.

20 active investments in the portfolio.

Total books value of Rs. 603Cr

Major investee companies- Shopkirana, Shipsy,

Gramophone, adda247 etc.

InfoEdge- AIFs.

(Around 50:50 partnership with MacRitchie Investment Pte Limited (Indirectly wholly owned Subsidiary of Temasek Holdings Pvt Ltd))

Info Edge Venture fund*.-

First Scheme – USD100 Mn

Primary Focus- Consumer Tech Companies

Follow on Scheme- USD 100 Mn, Focus- Winners of Fund 1.

Info Edge Capital** Corpus USD 167Mn

Primary Focus- Consumer Tech Companies.

Capital 2B** Corpus USD 83Mn

Primary Focus- Companies leveraging deep tech/ patents etc

^{*}Info Edge holding 50%.

^{**} Info Edge holding 44.7%

Key Financials- Past 4 years performance

All numbers in Rs MN except %

Description	FY 23	FY 22	FY21	FY20
Revenues	21,586	15,625	11,280	12,727
Billing	23,663	18,660	11,758	12,687
Operating PBT [^]	7,356	4,190	2,380	3,547
Operating PBT Margin (%)^	34.1%	26.8%	21.1%	27.9%
Cash and Bank Bal #	31,379	35,032	33,828	12,613
Head Count (Nos)	5,311	4,805	4,464	4,697
Dividend Payout (% of paid up capital)	190%	130%	80%	60%

[#] Balance at standalone level and the same includes balances irrespective of duration of FD, including >1 Yr and doesn't include "Accrued Interest"

Key Financials- Annual

All numbers in Rs MN except %

Description	FY 23	FY22	FY 21	Growth FY23 Vs 22	Growth FY22 Vs 21
Billing					
Info Edge *	23,663	18,660	11,758	26.8%	58.7%
- Recruitment	18,587	14,364	8,320	29.4%	72.6%
- 99Acres	3,116	2,312	1,848	34.8%	25.1%
Revenue					
Info Edge *	21,586	15,625	11,280	38.2%	38.5%
- Recruitment	16,796	11,542	8,004	45.5%	44.2%
- 99Acres	2,845	2,173	1,738	30.9%	25.1%
Operating PBT					
Info Edge *	7,356	4,190	2,380	75.6%	76.1%
- Recruitment	10,060	6,573	4,127	53.1%	59.3%
- 99Acres	(1,185)	(896)	(357)	-	-
Operating PBT %					
Info Edge *	34.1%	26.8%	21.1%	7.3%	5.7%
- Recruitment	60%	57%	52%	3%	5%

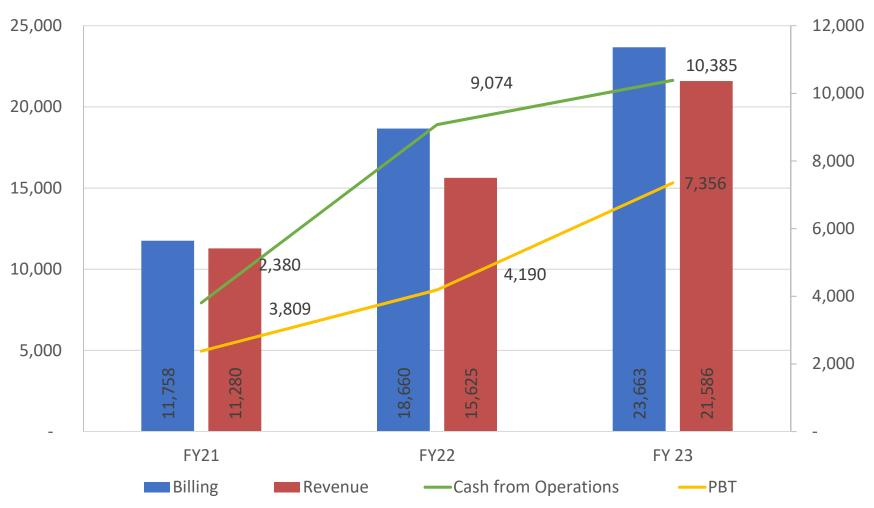
Key Financials- Qtrly Update

All numbers in Rs MN except %

				an numbers in RS i	viiv except 10
Description	Q3′24	Q3′23	YOY	Q2'24	QoQ
Billing					
Info Edge *	5,769	5,507	4.8%	5,690	1.4%
- Recruitment	4,289	4,346	-1.3%	4,314	-0.5%
- 99Acres	884	711	24.3%	922	-4.1%
- JS	203	171	18.5%	197	3%
- Shiksha	393	278	41.2%	257	53%
Revenues					
Info Edge *	5,954	5,552	7.2%	5,930	0.4%
- Recruitment	4,505	4,368	3.1%	4,560	-1.2%
- 99Acres	888	729	21.8%	873	1.7%
- JS	220	179	23%	197	12%
- Shiksha	341	277	23.3%	300	14%
Operating PBT %					
Info Edge *	37%	37%		37%	
- Recruitment	58%	61%	-3.9%	59%	-1%

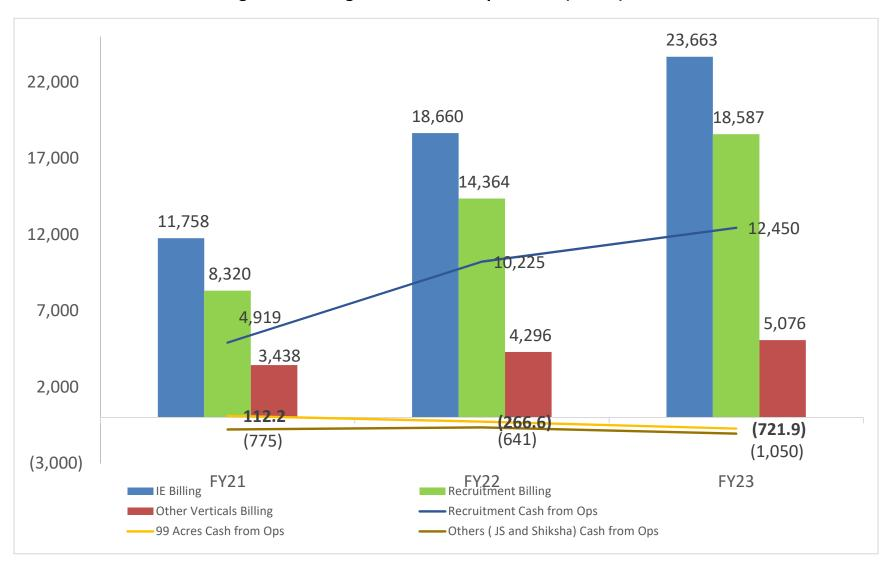
Financial performance

Info Edge Billing and Cash from Operations (Rs Mn) trend



Billing and Cash from Operations

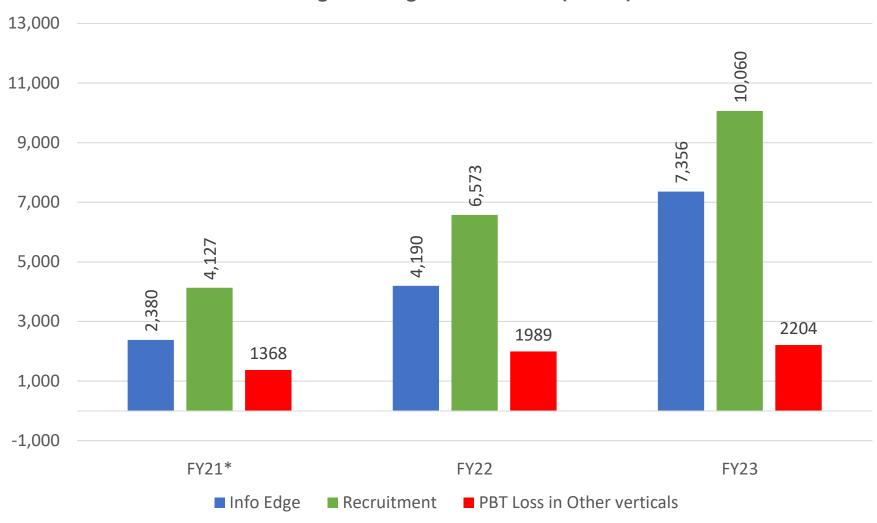
Segmental Billing and Cash from Operations (Rs Mn) trend



^{*} Segmental data for Naukri and other verticals

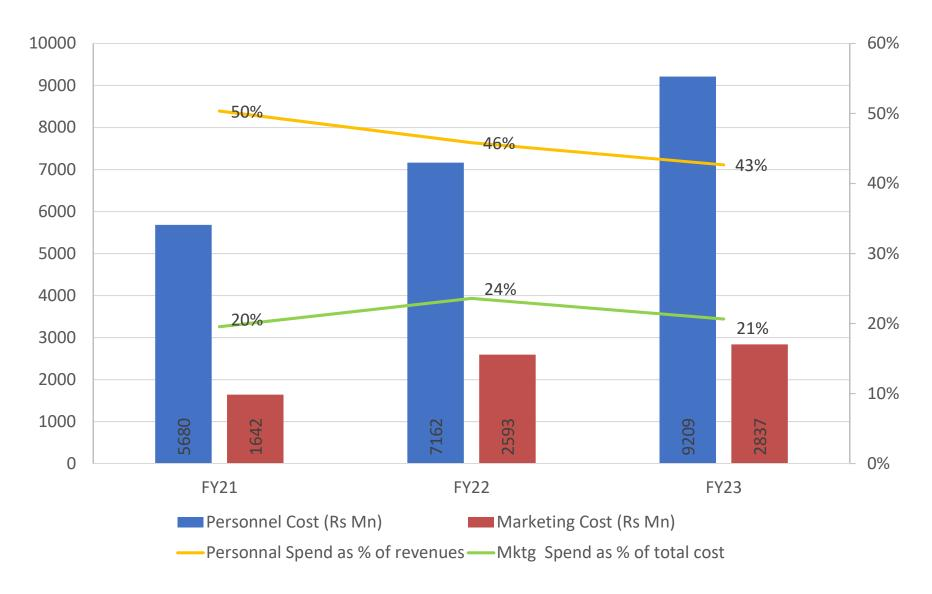
Operating PBT

Info Edge and Segment-wise PBT (Rs Mn)



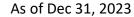
infoedge

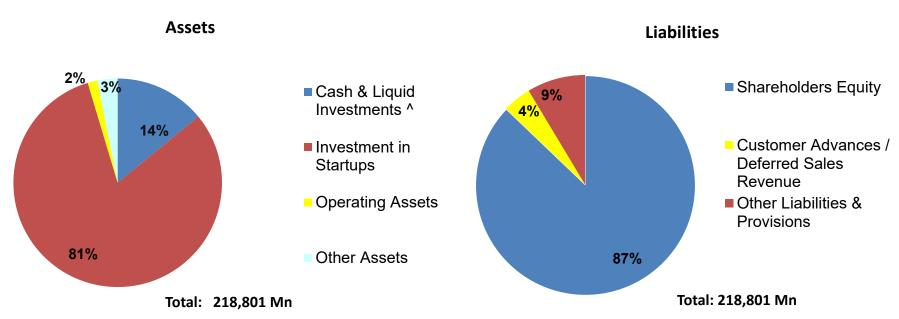
People, Brand and IP - Key Value Drivers for Info Edge



Manpower and marketing constitute 88% of our total standalone expenses

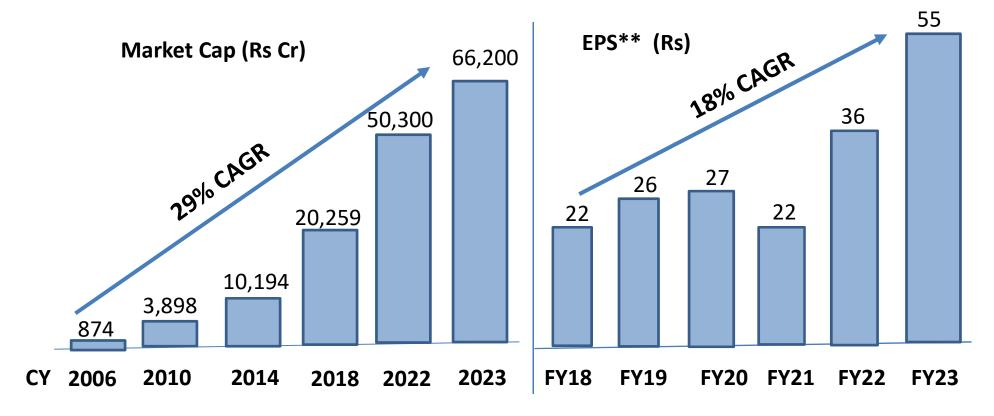
Assets and funds Allocation





Negative working capital in operating business with negligible operating assets.

High Compounding rate of Returns



- Doubling of market cap every 4 years.
- 24% CAGR in market cap in USD.
- Consistent annual dividend payout. Rs 1044 Cr (28% of operating PAT) paid out as dividend since IPO
- Total fund raise since inception Rs 2,752 Cr

Corporate Governance- Cornerstone to our value system infoedge

- More than Half of the Board comprises of Independent Directors
- Non- Executive Chairman
- Statutory Audit performed by EY
- Internal Audit performed by an external firm
- Audit committee comprises only of Independent Directors
- Formal dividend policy (25% to 40% of standalone PAT)
- Whistle blower mechanism through an Independent External Ombudsman

Board of Directors

Whole time

Sanjeev Bikhchandani (60)
Promoter and Executive Vice
Chairman

BA Econ. St. Stephen's. PGDM IIM-A

Hitesh Oberoi (51)

Co Promotor , Managing Director and CEO

B.Tech IIT Delhi, PGDM IIM-B

Chintan Thakkar (57) Whole-time Director and CFO

Chartered Accountant

Previously worked with Computer Associates, India

Pawan Goyal (53) Whole-time Director

B.Tech IIT M.Sc The University of Texas Previously worked with Adobe Systems

Non Executive

Kapil Kapoor (59) Chairman & Non Executive Director

B.A.Econ, PGDM IIM-A

Former COO (Global Business Development), Timex Group

Independent

Sharad Malik (60)

B Tech IIT-D, MS, PhD, University of California

Chair-(Deptt. of Electrical Engineering), Princeton University

Ashish Gupta (57)

B Tech IIT-K, Doctorate from

Stanford University

Founder Tavant Technologies, Junglee;

Geeta Mathur (57) Chairman, Audit Committee

Chartered Accountant

Previously worked with ICICI Bank, Helpage India, IPE Global.

Aruna Sundararajan (64)

Post graduate degree in Arts from University of Madras

Retired officer of the Indian Administrative Service

Sanjiv Sachar (66)

Degree in Economics from DU and Chartered Accountant

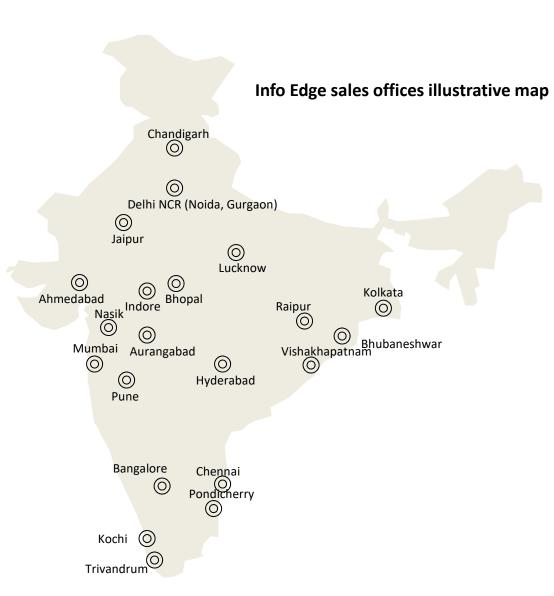
Previously worked with Egon Zehnder as Senior Part

Arindam Kumar Bhattacharya (61)

PhD Engineering from University of Warwick, UK

Former Senior Partner and Director of the Boston Consulting Group, India

Nationwide sales/customer interface infrastructure

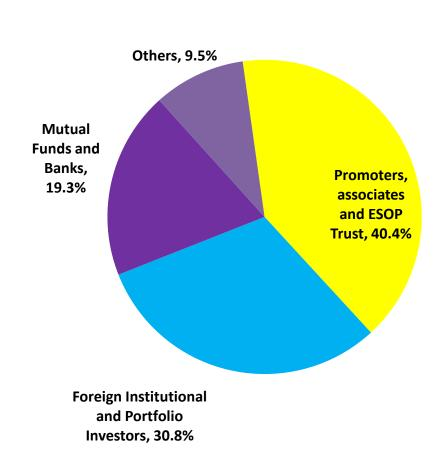


Geographical Spread as on date

- Nation wide coverage through 79 company branch offices in 59 cities in India
- 3387 sales/ servicing/ client facing staff or 60.4% of the company's workforce of 5602.

Shareholding

As on 11th Feb, 2024



MF's/ FPI/ FII/ Banks/Insurance Companies	% Shareholding		
Life Insurance Corporation	5.17%		
Axis Mutual Fund + Schroders	4.76%		
Nalanda	2.98%		
UTI -various	2.66%		
Vanguard	2.26%		
Govt Pension Fund Global	2.05%		
Ishares	1.68%		
SBI Life Insurance Co	1.09%		
Nippon Mutual Fund	0.98%		
Goldman Sachs EM Fund	0.93%		
Stewart	0.86%		
ICICI Prudential	0.81%		
T Rowe Price	0.73%		
SBI	0.68%		
JP Morgan Funds	0.66%		
Ashoka India Opportunities fund	0.61%		
HDFC Life	0.59%		
Government of Singapore	0.58%		
Abu Dhabi Investment Authority	0.48%		
People Bank of China	0.43%		
Arisaig	0.41%		

Cash Flows and Capital Allocation.

Strong operating businesses

- Strong Operating Cash generation year with a runrate of c1000 Cr plus (pre Tax) annually and growing.
- Negative working capital due to advance subscription fees (Rs 925 cr as on 31/12/23)
- Asset-light business models
- "Zero" Debt.

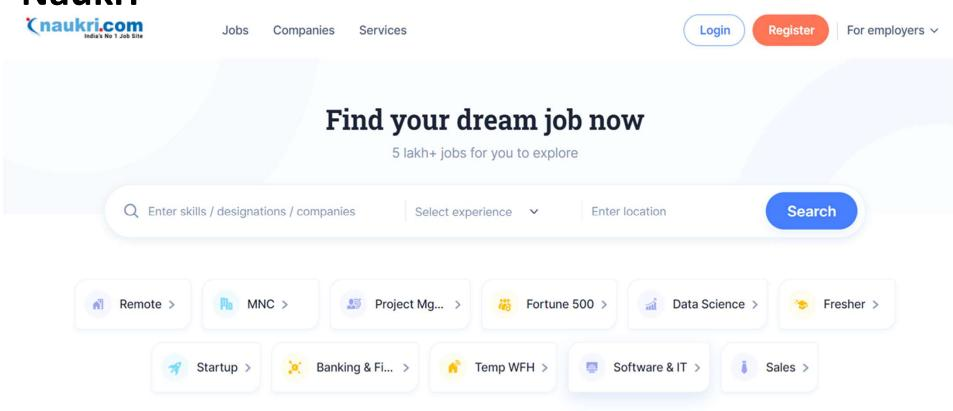
Well Defined approach towards Financial Investments

- AIF structure for eventual and self-sustained independent financial investment business.
- Partnered with reputed Sovereign Fund (Temasek Holdings).
- AIF contribution commitment is currently pegged at ~USD 212.5m
- Funds created with a term of 12-14 years.

Established Dividend payout track record.

- Formal dividend policy of paying 25%-40% of standalone cash PAT.
- Track record of consistent dividend payout for last 16 years. Paid 28% of cash PAT as dividend till date.






Top companies hiring now



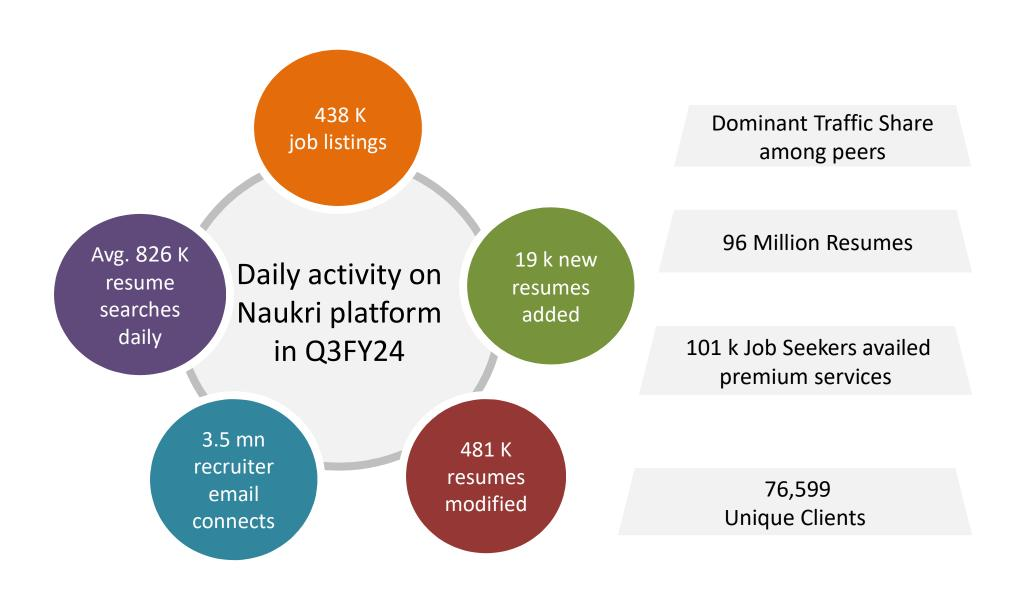






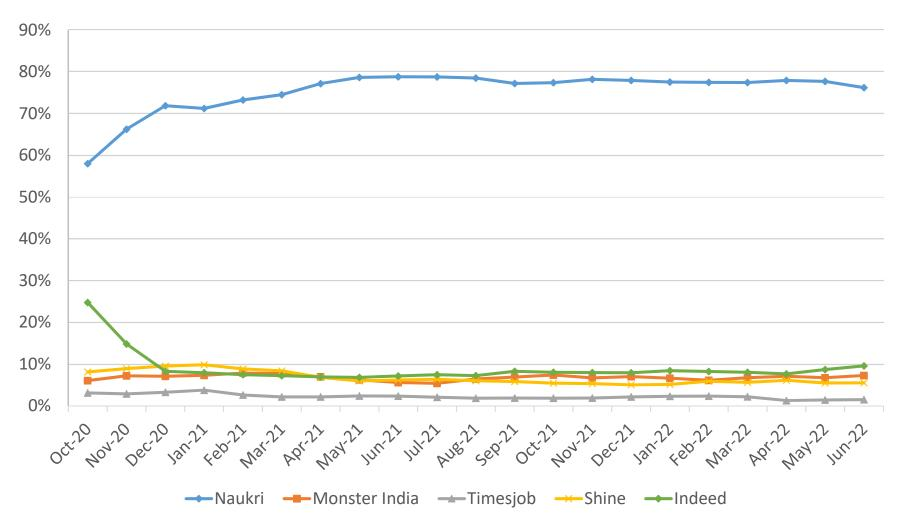


Key operating metrics for Naukri



Naukri traffic share among traditional job sites

Overall traffic (from desktops, laptops and web mobile)

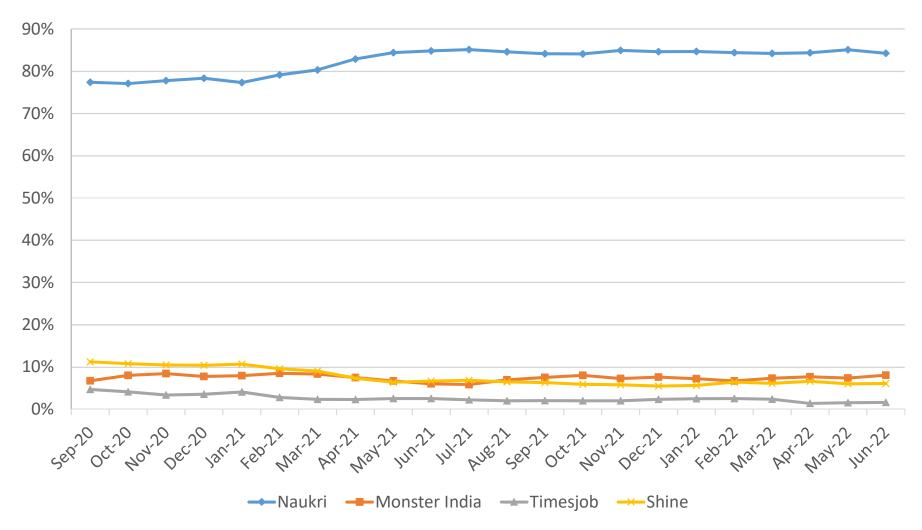


Source: SimilarWeb

Above chart excludes Linkedin.

Naukri traffic share among traditional job sites

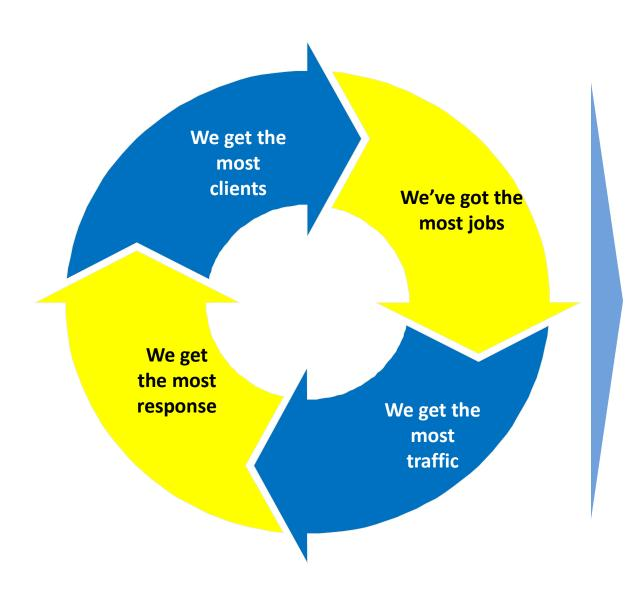
Overall traffic (from desktops, laptops & web mobile)



Source: SimilarWeb

Above chart excludes Linkedin.

Naukri is a business of the virtuous circle



Benefits

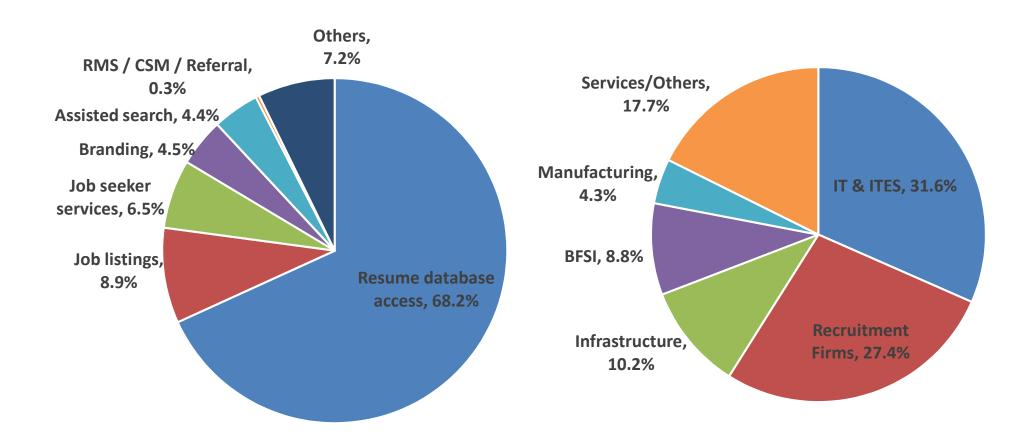
- Naukri has over 100% of industry profits enabling greater investment in
 - Product innovation
 - Engineering
 - Brand support
 - Sales network
 - Servicing back office
 - Superior talent

Revenue sources for Naukri

- B2B revenues (as on date) comprise ~90% of overall Naukri revenue and includes:
 - Resume database access (Naukri & iimjobs)
 - Job Posting (response management)
 - Employer branding (visibility)
 - Application tracking tools (Zwayam)
 - eHire Resume short listing and Walk-ins
 - Assessment services (Do-select)
- B2C includes revenue from
 - Job seeker services
 - Career enhancement services (AmbitionBox, Coding Ninjas, Naukri Learning)

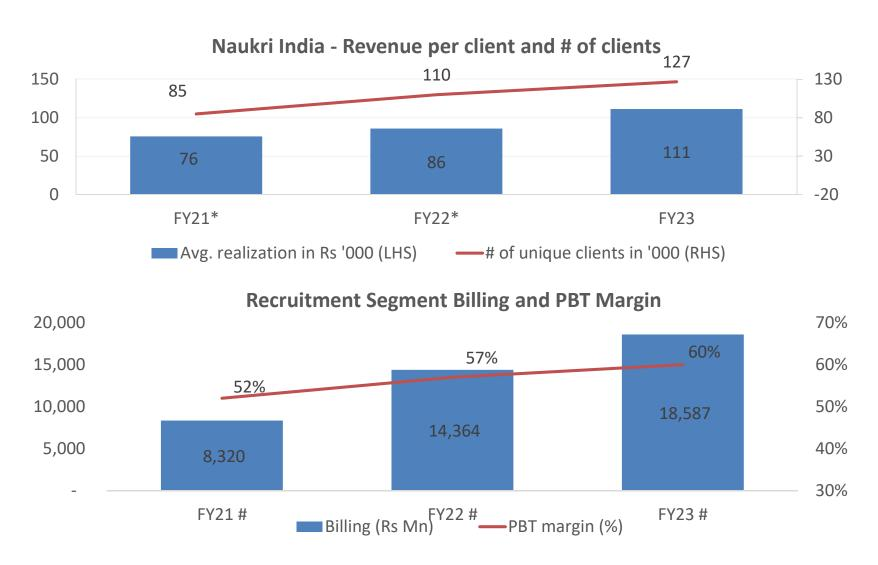
Breakdown of revenue by Product and Industry

Data for trailing 12 months to Dec 2023



^{~50%} of consultants caters to IT/ ITES industry. Accordingly, IT and ITeS contributes ~48% of overall revenues.

Increasing realization per unique client with increasing infoedge number of customers



^{• #} FY20 – FY23 numbers as per IND-AS. Above numbers are segmental business numbers for Naukri..

Multipronged strategy for business growth.

Core Naukri Transforming Talent Acquisition

Embracing AI and data-powered automation

Search Relevance | Job Apply Relevance | Sourcing Automation Transitioning from Job search to <u>Career</u>

<u>Platform</u>
for Jobseekers

Help jobseekers
accelerate their career
journey including skill
development and
career insights

Offering Bouquet of

New age Tech

Recruitment solutions

(one stop for all your hiring needs)

Talent Planning
Talent Sourcing
Employer Branding
Assessments
Recruitment
Automation

No.1 Platform in new categories:

Ambition Box: No.1 Platform For Company Reviews & Salary Insights

JobHai.com: New initiative in Blue Collar Space

Our acquisitions in recruitment space

iimjobs .com

An job portal exclusively for mid and senior level hiring.

hirist .com

A job portal exclusively for engineers and technicians.



India's number 1 platform for company review and insights.



End to End recruitment automation software to manage entire hiring process from screening to selection.

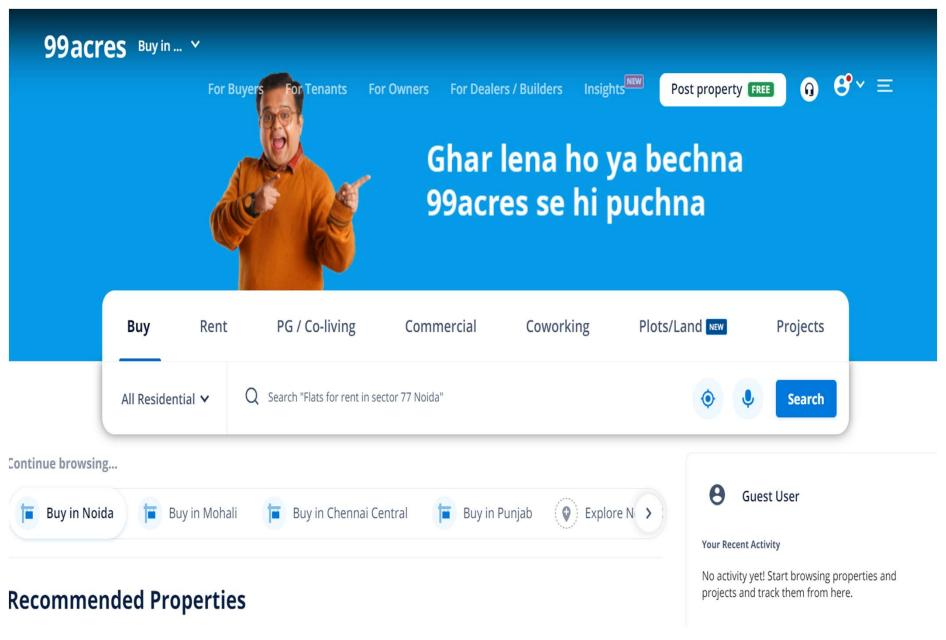


A skill assessment SAAS platform that helps identify talent efficiently.



Indias most recommended code learning platform.

99acres infoedge

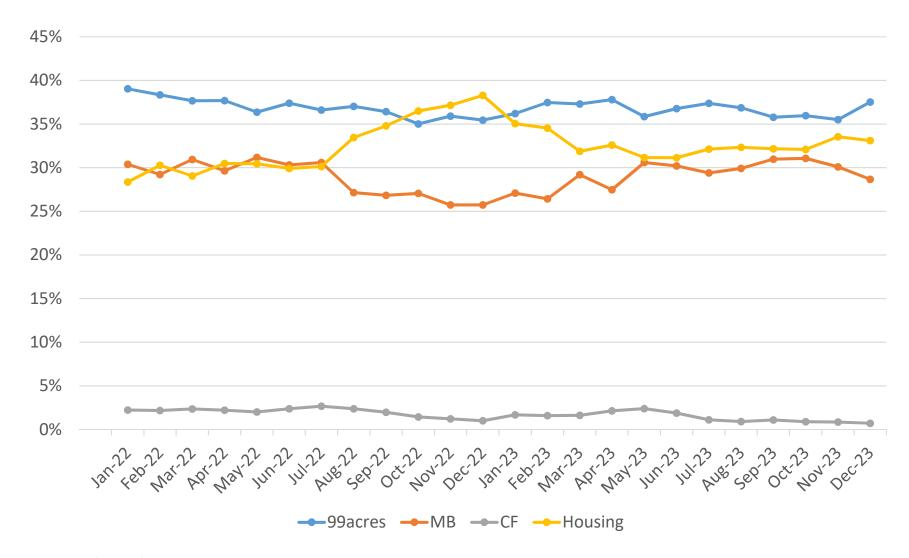


Online Real Estate marketing business in India

- Real estate is one of the largest spender on advertising in print media
- Our estimate of spend on online real estate portals is about Rs 8 - 9 bn in FY 22-23 (excluding Google and Facebook)
- 99acres, a leader in this category
 - Google, Facebook and local classifieds sites (like Olx and Quikr) also compete for this market
- Since Covid, share of digital in total real estate marketing by builders has gone up (with print & outdoor reducing)

99acres traffic share

Overall traffic (from desktops & laptops, web mobile)



Source: SimilarWeb

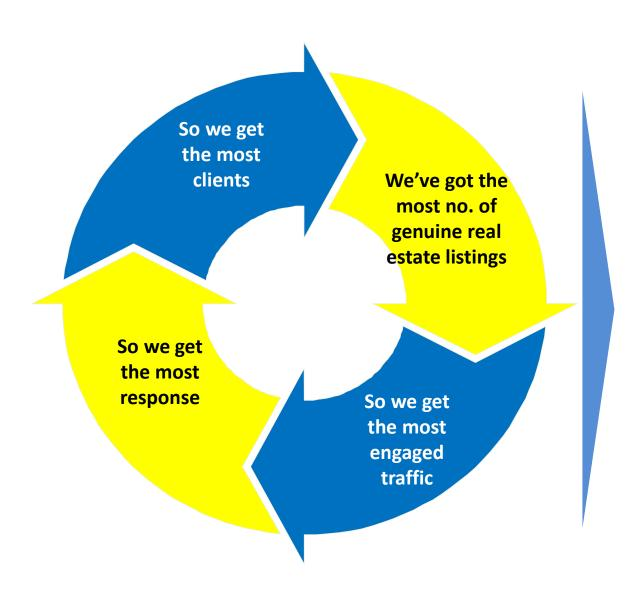
Buyers & Tenants spend more time on 99acres with infoedge lower/similar bounce rate vs competition



Buyers & Tenants spend more time on 99acres with lower/similar bounce rate vs most competitors



99acres business model



Revenue Model*

New Projects

- Projects showcase
- Featured listings
- Email campaigns
- Banner Ads, Re-targeted ads

Re-sale

- Listings
- Featured listings
- Top Dealers
- Owner services

Rental

- Listings
- Featured listings
- Top Dealers
- Owner services

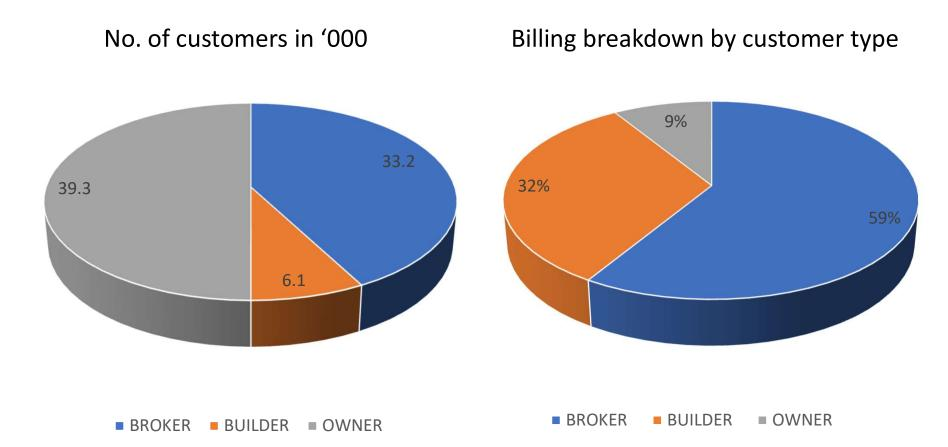
^{*}Residential & Commercial, including land/plots

Key business metrics for 99acres (Q3)

As of Dec 31, 2023

- Total projects 177,006+ (under construction or ready-to-move-in)
- Total listings 718,104 (including 308,009 owner listings)
 - Residential 573,481
 - Commercial 144,623

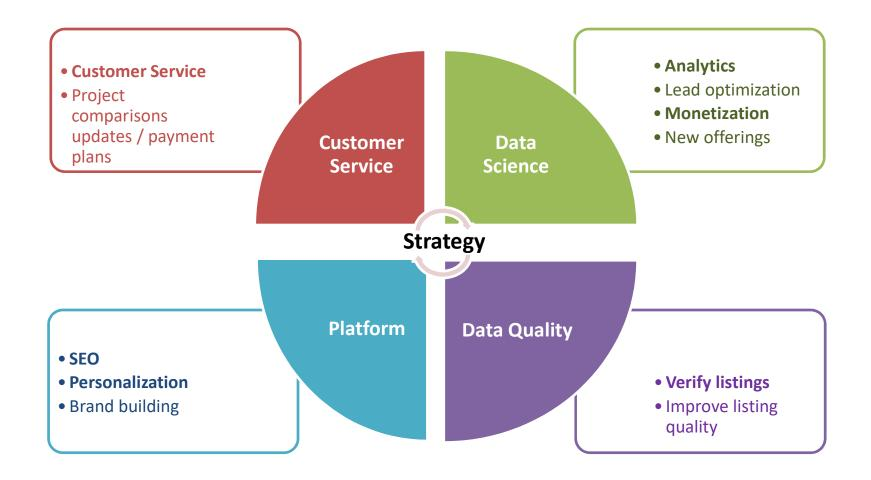
Break-down of Customers and Billing



Data for trailing 12 months to Dec 2023

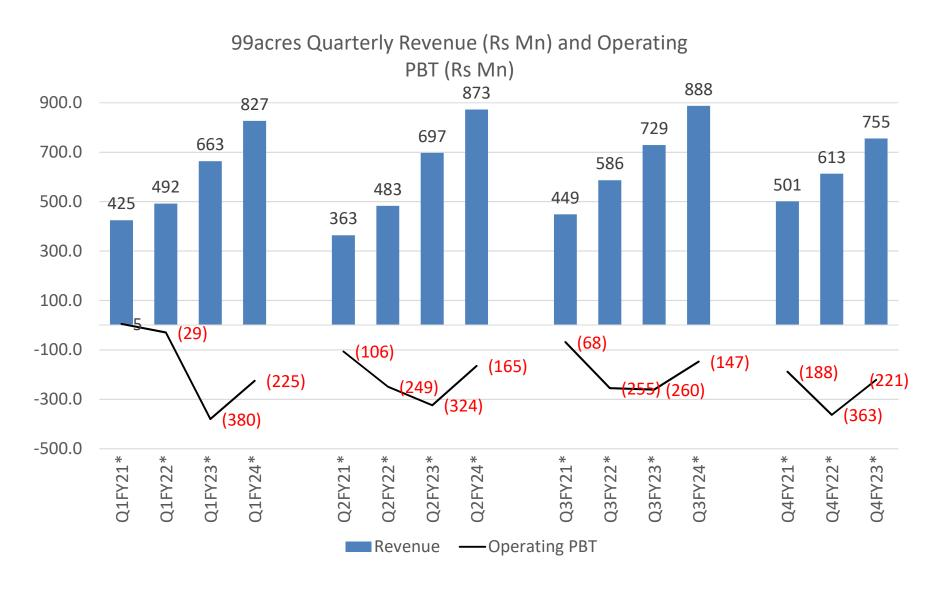
Source: ERP

99acres -strategy

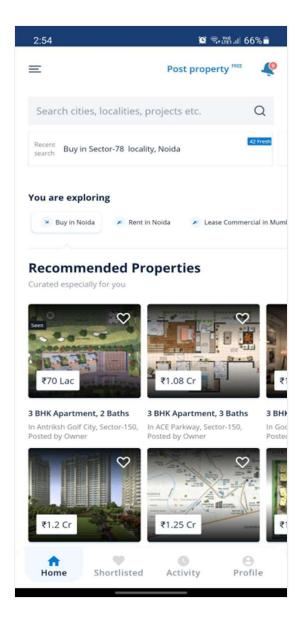


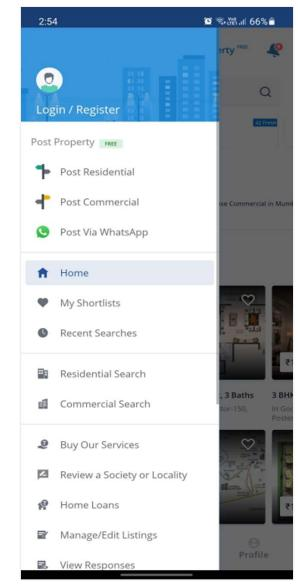
Focus on improving traffic share by improving customer experience on the site

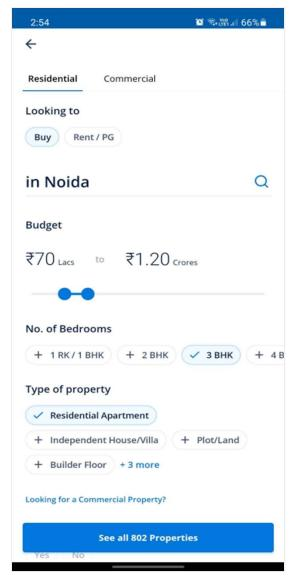
99 acres – Quarterly Financials



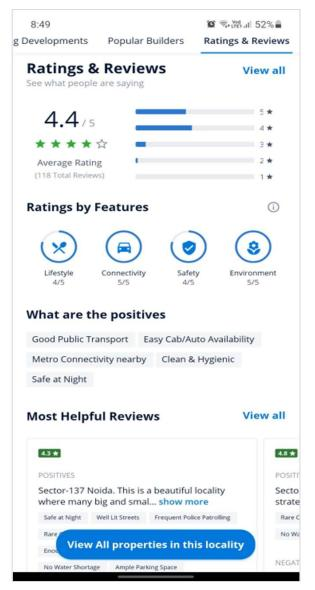
Mobile app – home screen, navigation & search

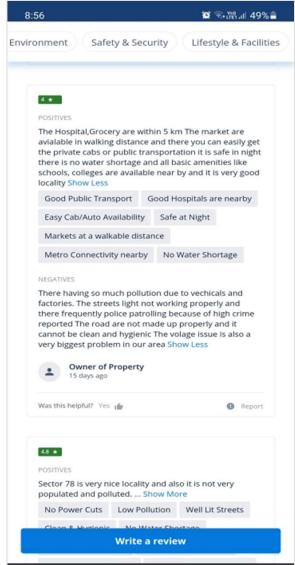


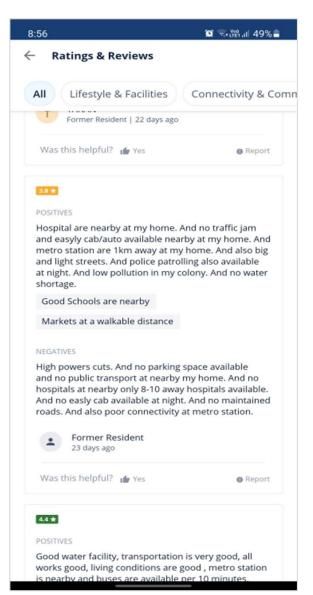




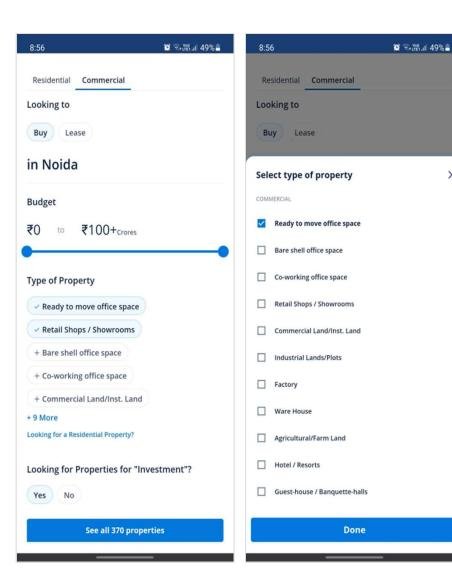
Locality Reviews



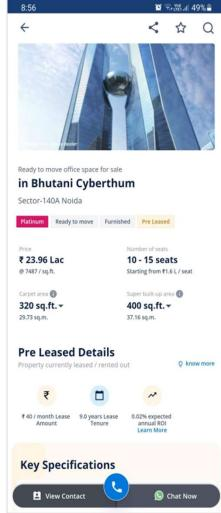




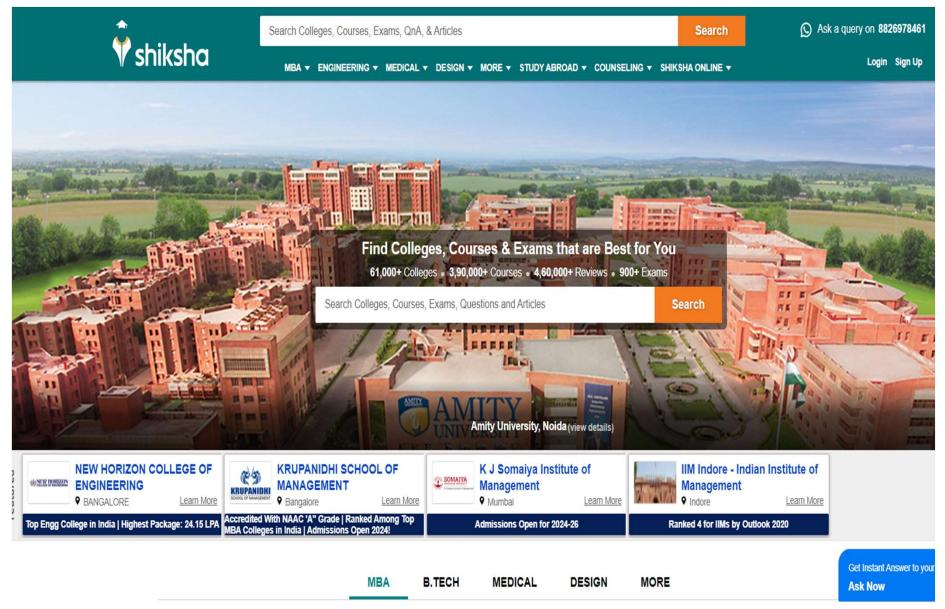
Support for various commercial properties & pre-leased options







Shiksha infoedge



Shiksha Study Abroad





Most popular student guides



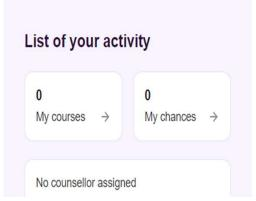
Study in Canada: Timeline for



Study Guide to Canada for Indian



Student Guide to A



A website which helps students decide undergraduate and post graduate options, by providing useful information on career, exams, colleges & courses

Shiksha Vision & Key Enablers

Ease of finding the information student/parent is looking for

Technology led differentiators (around generating & discovering content)



Superior 1-1 counselling for students confused about career choices, or aspiring to study abroad

Useful, differentiated content, data & tools, driven by deeper understanding across courses




Be the most useful platform for career selection & college selection



High ROI for key accounts, providing fuel to invest

Shiksha's Strengths

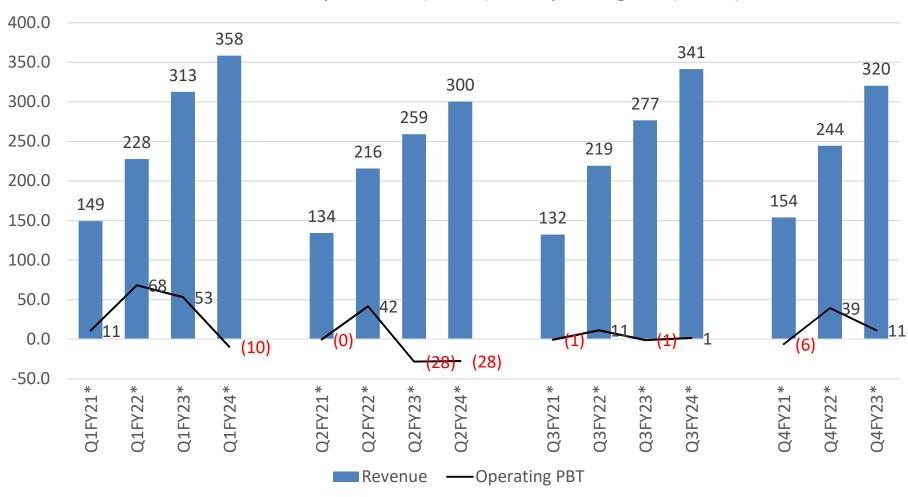


Competitors

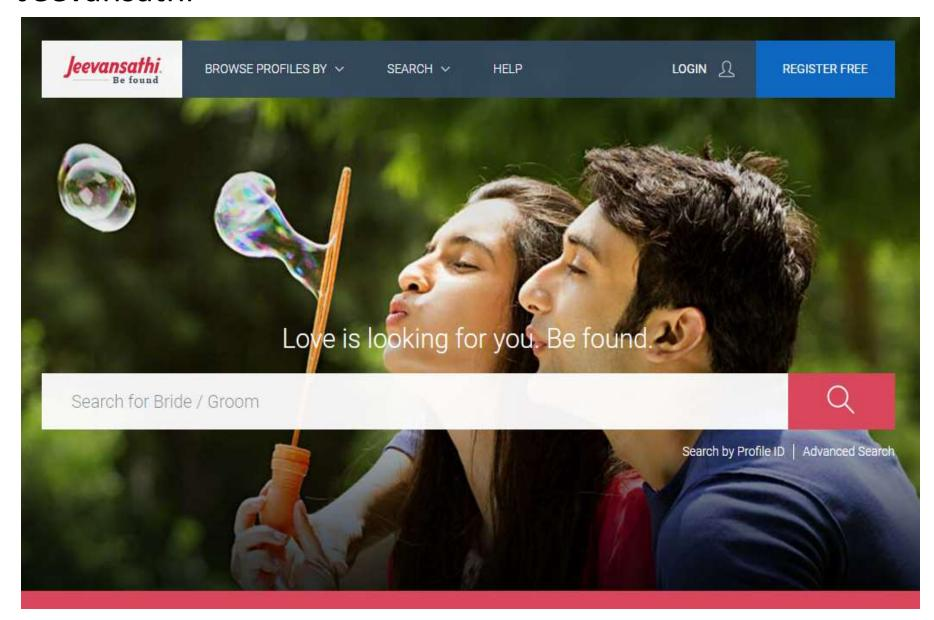
Domestic competitors include – Careers360, Collegedunia, CollegeDekho, getmyuni, Sarvgyan, Pagalguy, MBAuniverse, Aglasem Study Abroad competitors include - Top universities (QS), IDP, Hotcourses, Yocket, LeapScholar, Study Abroad consultants

Shiksha – Quarterly financials

Shiksha Quarterly Revenue (Rs Mn) and Operating PBT (Rs Mn)



Jeevansathi



Online matchmaking in India and the Jeevansathi Free chat Model





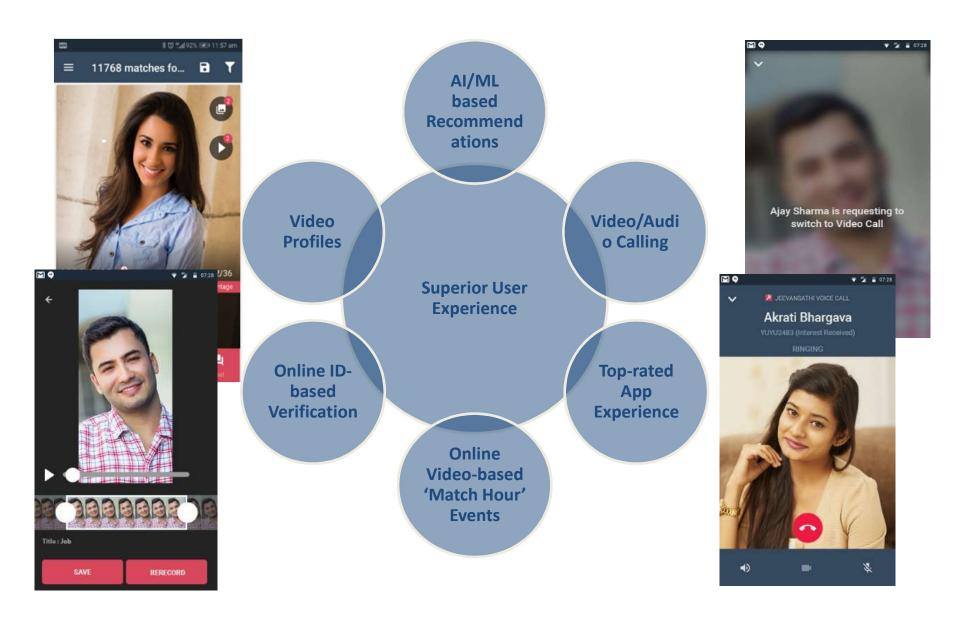
Online matchmaking is a large opportunity in India with the organized industry doing a topline of Rs. 7-8 billion

Jeevansathi has a unique model of offering free chat to connect with prospects for the purpose of matrimony

Free chat drives word of mouth which helps the business in user acquisition.

Profile recommendations to users are powered by AI/ML models taking user behavior and platform activity into account

Jeevansathi leads innovation in the category



Jeevansathi's strengths

Leadership in the North markets

- Growth supported by faster internet user growth in the North
- Solid understanding of tier 2/3 cities leading to much higher growth rates in these markets

Capital Efficient Business

- Highest sales productivity in the industry achieved through tech-led sales processes
- Highest EBITDA margins (Excl. marketing) indicates efficient operations while the business makes marketing investments for future growth

Innovation-led Product

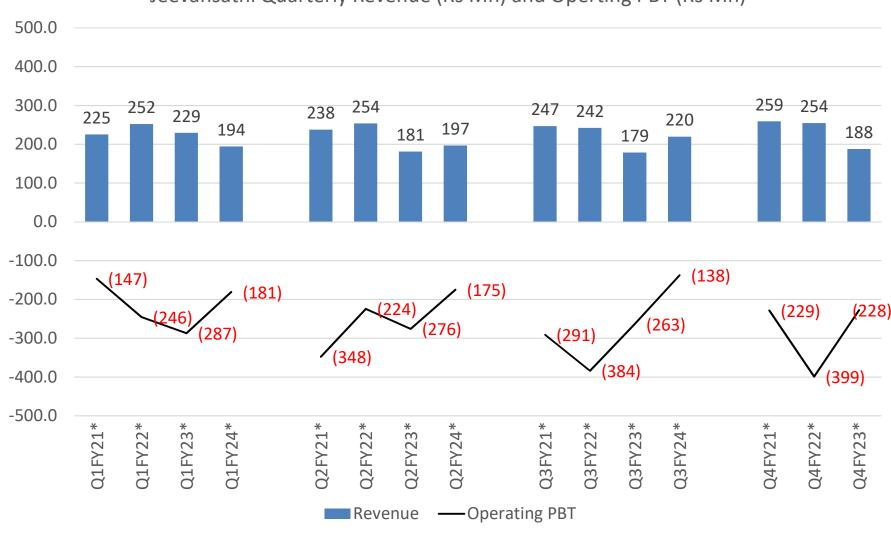
- Industry leading features launched in the last couple of years to maintain product leadership
- Free chat is a strong differentiated offering, which allows the platform to attract a lot of users at lower marketing investment
- Sophisticated recommendation engine based on millions of daily interactions on the platform

High App Usage

- 90%+ of user traffic and time spent is on Android & iOS apps
- Such high adoption of apps indicates user stickiness and helps increase time spent on the platform and active user base

Jeevansathi – Quarterly financials

Jeevansathi Quarterly Revenue (Rs Mn) and Operting PBT (Rs Mn)



Investments

Financial Investment Portfolio

Financial Investment- Listed Companies				
		Cost of	Approx. diluted	
Investee Company	Prominent Domain names	investment as of	and converted	
investee company	Trommene Bomain names	Dec '31, 2023 (Rs	shareholding	
		Million)	%(Actual)	
Zomato	www.zomato.com	1,465	13.77%	
Policyabazaar	www.policybazaar.com	5,758	12.75%	
		7,223		

Strategic Investments					
Investee Company	Prominent Domain names	Cost of investment as of Dec '31, 2023 (Rs Million)	Approx. diluted and converted shareholding %(Actual)		
Aisle Network Private Limited	www.aisle.com	909.93	94.38%		
Zwayam Digital Private Limited	www.zwayam.com	1,114.11	100.00%		
Axilly Labs Private Limited	www.doselect.com	229.61	100.00%		
Greytip Software Private Limited	www.greythr.com	650.00	24.18%		
Terralytics Analysis Private Limited	www.tealindia.in	86.98	23.03%		
Sunrise Mentors Private Limited	www.codingninjas.com	1,794.88	54.64%		
NoPaperForms Solutions Private Limited	www.nopaperforms.com	336.64	47.90%		
International Educational Gateway Private Limited	www.univariety.com	315.01	53.55%		
Juno Learning Private Limited		112.50	25.00%		
Total		5,549.66			

Written off / provisioned investments (fully/partially) – Studyplaces, Inc., Ninety Nine Labels Pvt Ltd, Nogle Technologies Pvt Ltd, Applect Learning Systems Pvt Ltd, Canvera Digital Technologies Pvt Ltd, Kinobeo Software Pvt Ltd., Green Leaves Consumer Services Pvt. Ltd, Mint Bird Technologies Pvt. Ltd, Rare Media Company Pvt. Ltd, VCARE Technologies Pvt. Ltd, Unnati Online Pvt Ltd, Ideaclicks Infolabs Private Ltd, Wishbook Infoservices Pvt Ltd, 4B Networks Pvt Ltd, Bizcrum Infotech Pvt. Ltd- Total amount written off is Rs 6,738 Mn.

We may from time to time consider various investment / asset monetization opportunities, as we had done in past, However there can be no assurance regarding whether we will able to complete such investments / asset monetization opportunities on commercial terms acceptable to us, or at all.

53

Financial Investment Portfolio

Financial Investment- Unlisted Companies						
Investee Company	Prominent Domain names	Cost of investment as of Dec '31, 2023 (Rs Million)	Approx. diluted and converted shareholding %(Actual)			
Agstack Technologies Private Limited	http://www.gramophone.in/	624.94	34.40%			
Bizcrum Infotech Private Limited	https://www.shoekonnect.com	-	27.58%			
Medcords Healthcare Solutions Private Limited	http://www.medcords.com/	96.38	14.24%			
Printo Document Services Private Limited	http://www.printo.in/	399.72	33.34%			
Shop Kirana E Trading Private Limited	http://shopkirana.com/	1,271.72	26.36%			
Metis Eduventures Private Limited (Adda_247)	https://www.adda247.com/	1,441.88	25.88%			
LQ Global Services Private Limited	https://www.legitquest.com/	40.00	23.07%			
Llama Logisol Private Limited (Shipsy)	https://shipsy.in/	683.87	22.58%			
Crisp Analytics Pvt Ltd	https://lumiq.ai/	26.98	2.50%			
Unbox robotics Labs Private Limited	https://unboxrobotics.com/	105.98	6.12%			
Attentive ai solutions pvt ltd	https://attentive.ai/	37.10	4.40%			
Brainsight technology private limited	https://www.brainsightai.com/	20.85	4.00%			
Ray IOT Solutions Inc	https://www.rayiot.org/	69.01	12.60%			
Skylark Drones Private Limited	https://skylarkdrones.com/	6.00	1.07%			
String Bio Private Limited	https://www.stringbio.com/	165.00	0.85%			
PSILA TECH PTE. LTD	https://www.flippyfinance.com/	57.30	13.38%			
Aarogyaai Innovations Pvt Ltd	https://aarogya.ai/	22.50	4.17%			
Sploot Private Limited		89.48	26.81%			
Vyuti Systems Private Limited		22.50	2.07%			
Ubifly Technologies Private Limited		44.39	2.86%			
WSO2 Inc		231.75	0.55%			
VLCC		537.85	1.24%			
Skyserve Inc.		42.06	5.55%			
Total		6,037.26				

Investee companies financials

Figures in Rs Mn.

					0	uics iii i	<u> </u>
Investee Company	Website	Operating revenue			Operating EBITDA		
		FY21	FY22	FY23	FY21	. FY22	FY23
Partly owned subsidiary							
4b Networks Private Limited	www.brokernetwork.app	-	178.10	-	(28.98)	(554.26)	-
Aisle Network Private Limited	www.aisle.co	N.A.	141.07	314.59	NΔ	(61.36)	(196.82)
Alsie Network i fivate Liffited	https://www.codingninjas.co	IV.A.	141.07		IV.A.	.(01.30)	
Sunrise Mentors Private Limited	m/	-	-	589.08	-	-	(323.70)
Associate Companies	Associate Companies						
Zomato Limited*	www.zomato.com						
PB Fintech Limited**	www.policybazaar.com						
Happily Unmarried Marketing Pvt Ltd.	www.happilyunmarried.com						
NoPaperForms Solutions Private Limited	www.nopaperforms.com						
International Educational Gateway Private Limited	www.univariety.com						
Agstack Technologies Private Limited	www.gramophone.in						
Bizcrum Infotech Private Limited	www.shoekonnect.com						
Medcords Healthcare Solutions Private Limited	www.medcords.com	25 620 02					
Printo Document Services Private Limited	www.printo.in	35,630.93	10 002 00	15 424 02	(7,606.25)		(4 274 96)
Shop Kirana E Trading Private Limited	www.shopkirana.com		10,005.99	15,454.05		(2,737.99)	(4,374.86)
Greytip Software Private Limited	https://www.greythr.com/						
Metis Eduventures Private Limited	https://www.adda247.com/						
Terralytics Analysis Private Limited	https://www.tealindia.in/						
Llama Logisol Private Limited	https://shipsy.in/						
LQ Global Services Private Limited	https://www.legitquest.com/						
	https://www.codingninjas.co						
Sunrise Mentors Private Limited	<u>m/</u>						
Juno Learning Private Limited (w.e.f February		N.A.			N.A.		
11,2022)	-						
Sploot Private Limited							
Total	Tatal	25 620 02	10 222 46	16 227 70	/7 COF 22\	(2.252.64)	/4 OOF 27\
Total	Total	35,630.93	10,323.16	10,337.70	(7,635.23)	(3,353.61)	(4,895.37)

^{*} ceased to exist our Joint venture w.e.f.23rd July, 2021, hence revenue & EBITDA not considered for FY 22

^{**} ceased to exist our associate w.e.f. 15th November, 2021, hence revenue & EBITDA not considered for FY 22 Investment entities fully written off not covered in above table (current year column)

Data Security at IEIL

Data Security and Privacy

- Customer Data Protected by implementing robust security measures that ensures confidentiality, integrity and respect
 for privacy. This includes employing encryption, access controls, and regular security audits to safeguard sensitive
 information.
- Deployment of state-of-the-art technologies, industry best practices, and comprehensive security measures to protect customer data from unauthorized access, breaches, or misuse.
- Investments in regular security audits, vulnerability assessments, and penetration testing to identify and address any
 potential vulnerabilities proactively.
- Education of our employees about the importance of data security and privacy. Regular training programs ensure that our workforce remains vigilant and up-to-date on emerging threats, privacy regulations, and best practices.
- In the event of a data breach or security incident, we have a **comprehensive incident response plan in place**. We believe in **prompt communication with affected parties**, including our investors.

Data security Certifications

- ISO27001 Security Certification for multiple businesses across Infoedge
- SOC2 Type2 Security Compliance certification for Naukri and Zwayam
- PCI-DSS (For Naukri and Jeevansathi) compliant to avoid any financial risk

People Development

➤ Assessment

- Defined Performance Management process which includes KRA Settings, Quarterly goal setting, mid year and full year assessments
- Established practices to capture employee concerns through annual surveys.

> Learning and Development

- Advanced education policy that allows Nano Degree, distance learning, E learning courses from recognized schools to eligible employees.
- 6 Months+ Online certificates and diplomas available from universities like Columbia, MIT etc.
- Short term courses designed for specific leadership needs by IIMs/ ISBs

> Talent Pipeline

- Campus Hire Program and Internship Programs for new hires from all premium institutes.
- Partnered with External L&D partner for need based management skill and capability development programs.

➤ ESOPs

- Grants are awarded basis role, work and performance through RSU (Restricted Stock Units) or Stock Appreciated Units.
- All Senior Management Executives and key roles in Engineering and Product teams are granted SOPs.

Contribution to Environment.

 IEIL's Corporate Office Green Building Silver Certification By Indian Green Building Council (IGBC) 	 Improved Indoor Air Quality at Noida / NCR Offices – Outside PM 2.5-881 Inside PM 2.5-20 3300+ Employees have advantage of cleanest air being at IEIL.
 Conserving Precious Natural Resource – Water 105 Nos. of Aerators in use Potential to Conserve-7,00,000 Liters / Year 	 Energy Conservation / Optimization 3200 Nos. LEDs and 22 Nos. VFDs in use Optimization Potential- 2,00,000 Units / Year
 Electric Vehicle - starting to use one electric vehicle for various within city travel needs Electric Vehicle Charging Station - Installed at IEIL's Noida office. 	 Solar Power Plant: 50 KW Rooftop Plant has been installed & commissioned at Noida Office. Data Point- Optimization Potential- 54,000 Units/Year Potential to Offset Carbon- 45 Tons/Year

CORPORATE SOCIAL RESPONSIBILITY

AT INFO EDGE

Our CSR programme focuses on making impactful interventions at various stages across the education and livelihoods spectrum



DIRECT IMPACT OF OUR KEY

CSR PROJECTS*

Education and Livelihoods

4577 10175 2556 1773 1078 372 314 Children given Formal school Children **Teachers** Higher Persons with Women skilled Micro non-formal students provided trained in Education Disabilities for livelihoods entrepreneurs covered under remedial/special trained for education foundational Institutions nurtured education and livelihoods through bridge digital literacy given education education/scho therapy support pedagogy foundational larships/STEM support programmes lab/career training

Team

Management Team

Name	Age	Qualification	Designation/Role	Previously worked with	Year of ioining
Sanjeev Bikhchandani	60	B.A Arts&Humanities M.B.A Marketing IIM Ahmedabad	Founder And Executive Vice Chairman	Lintas, Glaxo Smith Kline	1995
Hitesh Oberoi	51	B.Tech IIT, M.B.A IIM Bangalore	Managing Director And CEO	Hindustan Lever Limited	2000
Maneesh Upadhyaya	45	MBA	Chief Business Officer- 99Acres.Com	HUL	2010
Shantanu Mathur	44	MBA	Executive Vice President New Business	Knowlarity Communications India Pvt Ltq	2018
Harpuneet Singh Rekhi	43	M.Sc	Executive Vice President Engineering	Nettcan International	2006
Roushan Bharti	32	PGDM	Executive Vice President - Blue Ocean	Engineers India Ltd	2017
Sumeet Singh	50	MBA	Chief Marketing Officer	NIIT Ltd.	2007
Alok Vij	46	B.Com	Executive Vice President & Head-IT	Mobileum Technologies Pvt Ltd	2019
Rinchan Gupta	45	B.Tech	Executive Vice President-User Experience & Design	H.P	2008
Nitin Bansal	47	PGD	Executive Vice President	One 97 Communication (Paytm)	2017
Shailesh Chandra	49	PGDM	Executive Vice President	Amazon	2014
Rishi Gupta	42	B.E	Executive Vice President Engineering - Jeevansathi	One 97 Communication (Paytm)	2018
Sumit Kumar Jaiswal	36	MBA	Executive Vice President Corporate Development	Accenture	2018
Sharmeen Khalid	52	MBA	Chief Human Resources Officer	Freelance Consultant	2006
Vivek Jain	49	MBA	Chief Business Officer-Shiksha	Sel-Employed Riverbridge	2010
Pawan Goyal	52	PHD	Chief Business Officer - Naukri.com	Microsoft India Pvt Ltd	2019
Rohan Mathur	39	PGDM	EVP & Business Head Jeevansathi.com	Cadence Design System	2011
Chintan Arvind Thakkar	56	CA	Director & CFO	CA(Ind) Technologies	2014
Divakar Gupta	39	PGDBM	Executive Vice President - Product Development	Expedia Group	2023
Ambrish Kumar Singh	49	PGDM	Executive Vice President and Head Sales & Custom	Pentasoft Technologies Ltd	2003
Simrandeep Singh Parmar	40	MBA	Executive Vice President Study Abroad	Ajnoha Web Technologies Pvt. Ltd.(Empl	2013
Nishant Pandey	47	MBA	Executive Vice President & Product Head Shiksha	Schlumberger Asia Services	2008
Amit Kumar Singh	46	MBA	Executive Vice President & Head Commercial	Citibank NA	2011
Niraj Kumar Rana	47	MBA	Executive Vice President & Head of Sales Naukri Ind	Bismark Advertising Pvt. Ltd.	2001
Manoj P	49	MBA	Executive Vice President & Head Strategic Business	Indian Seamless Group	2002
Joseph P John	47	MCA	Co-Founder & Business Head - Zwayam	Wipro Technologies	2015
Niraj Seth	52	B.Tech	Executive Vice President Go To Market and Busines	Cleartrip	2017
Nimish Kulshrestha	36	MBA	Executive Vice President Product Development	Snapdeal.com	2017
Jatin Thukral	41	M.S	Executive Vice President & Head - Data Science	Flipkart Internet Pvt Ltd	2020
Shail Gaurav	40	MBA	Executive Vice President, Marketing	PepsiCo India	2022

Management Team

Name	Age	Qualification	Designation/Role	Previously worked with	Year of ioining
Esha Arora	36	B.Com	Senior Vice President - Media	Mudra Communications Pvt. Ltd	2011
Samir Puri	49	B.Com	Senior Vice President	GE CBPMSL	2009
Rizwan Ahmed	47	B.Com	Senior Vice President	EXL Service.com (India) Pvt Ltd	2002
Arvind Heda	46	B.E	Chief Technology Officer Naukri	Snapdeal.com	2017
Amit Kumar	43	MBA	Senior Vice President Human Resources	Guavus	2017
Vishal Singh	49	MBA	Senior Vice President	Profiles Placement	2003
Pallavi Gupta	45	MBA	Senior Vice President Human Resources	New Holland Tractors	2014
Rajesh Kumar Aggarwal	51	CA	Executive Vice President - Finance	Lodha Group	2017
M Prabin Meitei	41	B.Tech	Executive Vice President Engineering	Toostep Consultancy Pvt. Ltd.	2012
Niharika Jain	33	MBA	Senior Vice President Human Resources	Nestle India Private Limited	2021
Ankur Kheterpal	50	B.Com	Senior Vice President It Infrastructure	Solutions Infosystems Pvt Ltd	2005
Jai Prakash Sharma	48	MBA	Executive Vice President Technical Operations	First Advantage Offshore	2011
Rajiv Gidla	37	MBA	Senior Vice President Product Development	AIRTEL	2021
Mayank Bhardwaj	39	MBA	Sr. VP Growth & Analytics	marketRx India (Cognizant Group)	2021
Abhishek Srivastava	35	B.Tech	Senior Vice President Real Estate Intelligence	Kickstart Jobs	2019
Kumar Sonal	33	MBA	Executive Vice President- Sales	Reliance Communication	2017
Kamesh Kumar Gunupur	47	PG Diploma	Senior Vice President Information Systems	Samsung Data Systems India Pvt Ltd	2011
		B.Tech+M.Tech			
Mayur Satish Mundada	32	Integrated	Founder & Business Head - AmbitionBox	JP Morgan	2016
Sharad Sindhwani	46	PGDBM	EVP, Business and Product Head-Naukrigulf	Panacea Biotec Ltd	2006
Ajjayy Malhotra	42	MBA	Executive Vice President Human Resources	Future Group India	2021
Rajesh Vashista	49	MCA	EVP and Head of Product & Technology	U2opia Mobile Pvt Ltd.	2016
Vivek Aggarwal	45	CA	Executive Vice President - Finance	HCL	2018
Bhisham Dhingra	42	MBA	Head - Sales and Customer Delivery	Nokia India	2020
Arif Ismail Parkar	48	B.A	Executive Vice President & Head Emerging Marke	ts ITNation.com	2000
Rohit Agrawal	44	MBA	Co-Founder - Doselect & Business Head - First Na	Walmart Global Technology Services	2022
Anand Prakash Bansal	49	PGDM	Executive Vice President Administration And Facilit		2008
Goldy Arora	40	B.Com	Senior Vice President Owner Sales and Product C	PEXL Service.com (India) Pvt Ltd	2011

Brokerages that cover us

Firm	Analyst	Phone Number	E-mail
Ambit	Vivekanand	+91.22.3043 3261	
	Subbaraman		vivekanand.s@ambit.co
B&K Securities	Deep Shah	+91.22.4031 7117	deep.shah@bksec.com
BAML	Sachin Salgaonkar	+91 22 6632 8667	sachin.salgaonkar@baml.com
Citi Research	Vijit Jain	+91.22.6175 9887	vijit.jain@citi.com
CLSA			
Deutsche Bank	B Srinivas Rao	+65 6423 4114	srini.rao@db.com
Nuvama	Nikhil Choudhary	+91.22.6623 3474	Nikhil.Choudhary@nuvama.com
IIFL	Rishi Jhunjhunwala	+91.22.4646 4645	rishi.jhunjhunwala@iiflcap.com
JP Morgan	Ankur Rudra	+91.22.6157 3597	ankur.rudra@jpmorgan.com
Jeffries	Akshat Agarwal	+91.22.4224 6122	Akshat.agarwal@Jefferies.com
Kotak Securities	Kanwaljeet Saluja	+91.22.4336 0860	kanwaljeet.saluja@kotak.com
Macquarie	Aditya Suresh	+91.22.6720 4328	Aditya.suresh@Macquarie.com
Morgan Stanley	Gaurav Rateria	+91.22.6118 2230	gaurav.rateria@morganstanley.com
Motilal Oswal	Mukul Garg	+91.22.3982 5424	mukul.garg@motilaloswal.com
Spark Capital	Soumitra Chatterjee	+91.44.4228 8151	soumitra@sparkcapital.com
UBS	Shaleen Kumar	+91.22.6155 6080	shaleen.kumar@ubs.com
Goldman Sachs	Manish Adukia	+91 22 66169049	manish.adukia@gs.com
HSBC	Yogesh Aggarwal	+91 97693 62811	yogeshaggarwal@hsbc.in
Nomura	Abhishek Bhandari	+91 82912 05936	abhishek.bhandari@nomura.com

Indicative list, subjesct to change

Investor relations contacts

Name	Chintan Thakkar	Vivek Aggarwal	Vineet Ranjan
Designation	CFO	EVP – Finance	SVP – Investor Relations
e mail	chintan.thakkar@naukri.com	vivek.aggarwal@naukri.com	vineet.ranjan@infoedge.com
Telephone	+91 120 3082137	+91 120 3082007	+91 120 3082007
Fax	+91 120 3082095		
Address	Info Edge (India) Limited, B 8,	Sector 132, Noida – 201 301, U	ttar Pradesh, India
Website	www.infoedge.in		